Assistant effect of nano-CaCO₃ particles on the dispersion of TiO₂ pigment in polypropylene composites

ZHIQIANG GUO, JIANFENG CHEN, XIAOFEI ZENG, GUOQUAN WANG, LEI SHAO Research Center of the Ministry of Education for High Gravity Engineering and Technology, College of Chemical Engineering, Beijing University of Chemical Technology, Beijing 100029, People's Republic of China

TiO₂ is extensively used in materials-coloring field as an excellent white pigment. An increasing interest focuses on the surface coating modification of TiO₂ in order to improve the application performance in polymer matrix [1-3]. Martin Arellano et al. studied the surface modification of TiO₂ powder and presented an evaluation method [1]. Noman S. Allen et al. investigated the photochemical and thermochemical behavior of TiO₂ pigments [2]. Nano-CaCO₃ is an important inorganic material whose toughening and strengthening functions in plastics have been verified [4–6]. In this paper, nano-CaCO₃ synthesized by a high gravity reactive precipitation method was employed as a new pigment dispersant, blending with TiO₂ and other additives to prepare complex master batches for use in the coloring of polypropylene (PP). The influence of the synergism of CaCO₃ and TiO₂ on the performance of colored PP products is discussed.

Nano-CaCO₃, TiO₂ and other additives were stirred uniformly in a high speed mixer followed by blending in a double roll plasticator. The blended sample was crushed and extruded in a single screw extruder to prepare nanosized complex color masterbatch, which was subsequently blended with PP resin in a plastic jetting-molding machine to yield colored products.

Whiteness measurements were performed by a TC– P II G Auto Color Difference Meter (Beijing Optical Instrument Factory, China, Hunter's L, a, b color space, 0/d geometrical conditions, 10° field of view, TW whiteness formula). Ultraviolet (UV) absorption characteristics of the samples were determined by a UV2501-PC Spectrometry (Shimadzu, Japan). The dispersion extent of TiO₂ in PP was observed by a H-800 transmission electron microscope (TEM) (Hitachi, Japan). The rheology of the samples was examined by a PLV-151 Brabender torque rheometer (Brabender, Germany, temperature = 210 °C, rotating speed = 30 rpm).

Fig. 1 shows the TW whiteness index of the composites with a fixed total amount of nano-CaCO₃ and TiO₂ added, while TiO₂ is partially replaced by nano-CaCO₃ at different doses. It can be seen from Fig. 1 that a partial substitution of nano-CaCO₃ for TiO₂ can raise the whiteness of colored PP. The whiteness index of the materials reaches a maximum when 10% of TiO₂ is replaced by nano-CaCO₃, which is 4.3% higher than those without any replacements of TiO_2 by nano-CaCO₃. This is because nano-CaCO₃ can prompt the dispersion of TiO_2 particles in the matrix and boost the coloring effects of the materials. The doses of TiO_2 also reduce accordingly.

Fig. 2 shows the UV absorbency (Abs.) curves of TiO_2 and nano-CaCO₃ powders. It can be seen from Fig. 2 that TiO_2 exhibits a very strong absorbency for the UV light in the wavelength of 290–400 nm, while the absorbency of nano-CaCO₃ is notably lower than that of TiO_2 in this wavelength range. Fig. 3 shows that UV absorbency curves of colored PP. The UV absorbency of colored PP changes little when TiO_2 is partially replaced by nano-CaCO₃. Because nano-CaCO₃ can improve the dispersion of TiO_2 in PP matrix, the UV absorptance of TiO_2 remains unchanged even if its concentration is lowered. This result is favorable for the reduction of the product cost while maintaining a good aging resistance performance.

Fig. 4 shows the TEM pictures of PP/TiO₂/CaCO₃ composites. Fig. 4a is the TEM picture of PP/TiO₂, without any addition of nano-CaCO₃. It is obvious that large aggregates form in this system. Fig. 4b is the TEM picture of PP/TiO₂/CaCO₃, while the concentration of TiO₂ keeps unchanged and the dose of nano-CaCO₃ accounts for 10% of the dose of TiO₂. Fig. 4c is the TEM picture of PP/TiO₂/CaCO₃, while the total concentration of TiO₂ and nano-CaCO₃ combined remains

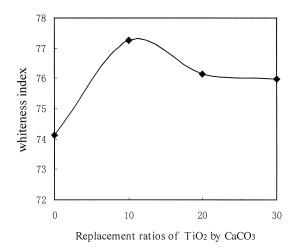


Figure 1 Pigmented PP whiteness for different replacement ratios of TiO₂ by CaCO₃.

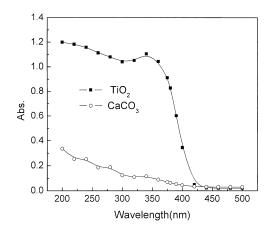


Figure 2 Ultraviolet Abs. of TiO2 and nano-CaCO3 powders.

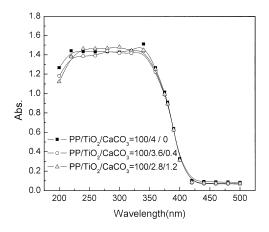


Figure 3 Ultraviolet Abs. of PP/TiO2/nano-CaCO3 composites.

unchanged and 10% of TiO₂ is replaced by the same amount of nano-CaCO₃. By a comparison of Figs. 4a, b and c, it can be seen that the pigment aggregates are dispersed and the small particles become finer in a system with the addition of nano-CaCO₃. The uniformity and dispersion of the pigments are also boosted in such a system. These TEM pictures are further verification that nano-CaCO₃ can improve significantly the dispersion of particles of pigments in PP matrix. It can be concluded that the performance, especially the whiteness, of the materials can be increased due to the synergism of TiO₂ and nano-CaCO₃.

Fig. 5 shows the effect of the addition of nano-CaCO₃ on the viscosity of PP composites in the melt state. It can be seen from Fig. 5 that both the maximum torque and equilibrium torque increase in a system with added nano-CaCO₃, which indicates that the melt viscosity of system becomes larger. The PP composites with added nano-CaCO₃ take a longer time to reach equilibrium, from 4 min to 10 min. A longer processing time is correspondingly required.

The pigment particle size and dispersion are decisive for the coloring effect of plastics. The micronization and dispersion of TiO₂ particles in PP resin depend mainly on the exterior mechanical shear action through the melt-processing. The larger the shear is, the better the dispersion is. During meltprocessing the exterior shear is transferred to the dispersive pigment phase via the continuous matrix phase. When the viscosity of the continuous phase increases, the transferred shear increases accordingly. As nano-CaCO₃ has very large specific surface area, the surface effect can raise the melt viscosity of the PP composites. Therefore, TiO₂ particles are subjected to a greater shear action and further micronized and dispersed when exterior force acts on the melting blends.

In conclusion, nano-CaCO₃ is an excellent pigment dispersant, which can partially replace TiO_2 pigments for PP resin coloring. Nano-CaCO₃ can prompt the dispersion of TiO_2 in polymer matrix, boosting the whiteness of the materials without a negative effect on the UV absorbency of the materials.




Figure 4 TEM photos of (a) PP/TiO₂/CaCO₃ = 100/4/0, (b) PP/TiO₂/CaCO₃ = 100/4/0.4 and (c) PP/TiO₂/CaCO₃ = 100/3.6/0.4.

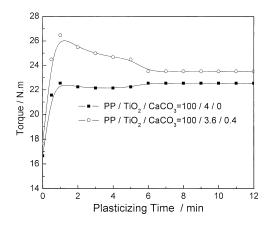


Figure 5 Effect of nano-CaCO₃ content on the rheological behavior of PP nanocomposites.

Acknowledgment

This work was financially supported by the Key Technologies Research and Development Programme of the Tenth Five-year Plan, The Ministry of Science and Technology, China (NO. 2001BA310A01).

References

- 1. M. ARELLANO, I. MANAS-ZLOCZOWER and D. L. FEKE, *Powder Technology* **84** (1995) 117.
- 2. N. S. ALLEN and H. KATAMI, Polym. Degrad. Stab 52 (1996) 311.
- 3. D. M. LENZ, C. A. FERREIRA and M. DELAMAR, Synthetic Metals 126 (2002) 179.
- 4. C. M. CHAN, T. WU, J. X. LI and Y. K. CHEUNG, *Polymer* 43 (2002) 2981.
- 5. M. Z. RONG, M. Q. ZHANG, Y. X. ZHENG, H. M. ZENG, R. WALTER and K. FRIEDRICH, *ibid.* **42** (2001) 167.
- 6. Z. BARTCZAK, A. S. ARGON, R. E. COHEN and M. WEINBERG, *ibid*. **40** (1999) 2347.

Received 3 October and accepted 30 October 2003